

### JUNE/JULY 2020 E-NEWS: IMAGING TOOLKIT

Dear Friends,

Thank you for joining our recently held webinar on Imaging Recommendations for the Patient who is Strangled. Due to the overwhelming interest in our sold-out Imaging webinar, our E-news on Imaging, and the questions that have poured in, we decided to create this Imaging Toolkit to share with you for our June/July E-News.

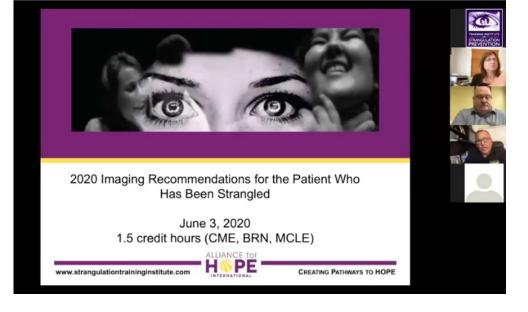
The Training Institute on Strangulation Prevention thanks you for your passion and commitment to promoting victim safety, health and well-being. We are continuously inspired by your determination to **DO MORE** for the patient who has been strangled and how to best implement promising practices in your community. For this E-News, we have included resources and a recording of our webinar so you can watch, share, and continue saving lives!

Always with great HOPE,

Gael, Casey, Karly, and Emma



### **NEW! 2020 IMAGING WEBINAR**



**CLICK HERE** to watch our webinar "2020 Imaging Recommendations for the Patient who has been Strangled: Saving the Lives of Survivors"

The Training Institute on Strangulation Prevention is excited to host our second webinar on Imaging Recommendations for the Patient who has been Strangled with leading forensic experts in the field. Together, the panelists cover:

- The long journey to Imaging
- How & why the recommendations were developed
- The top 5 FAQs about implementing the imaging recommendations
- Updates and lessons learned since the recommendations that were first published in 2016
- Review of recent imaging articles
- Recommendations for the patient who has been strangled
- Questions from attendees

### **Quotes from Panelists:**

"Imaging provides peace of mind to patients and professionals. I would rather have an early diagnosis than a missed diagnosis. I would rather have a negative finding than a positive finding. A negative finding is priceless. A misdiagnosis is catastrophic." - Gael Strack, J.D.

"Most victims of strangulation and/or suffocation have internal injuries. An external examination is not enough. The only way to diagnose an internal injury is imaging or an autopsy. Victims of strangulation deserve the right to imaging similar to any other injured patient." - Casey Gwinn, J.D.

"New data involving the complex and controversial question of diagnostic imaging of the strangled patient is finally bringing consensus and clarity to the issue." - Dr. William Green

"Strangulation...more common and potentially more lethal than you think; get the facts and guidance you need to know to make a difference." - Dr. Ralph Riviello

"Given the current state of our medical knowledge and the morbidity and mortality associated with a missed arterial injury in the neck, it is malpractice to *not* order a

screening CTA in the non-fatal strangled patient." - Dr. William Smock


"This webinar will review and critique recently published research on imaging for patients that have been strangled, and discuss unique emergency department considerations for those providing that care." - Dr. Michael Weaver

# FAQs FROM THE IMAGING WEBINAR PEDIATRIC MEDICAL FAQ FAQ ADVOCACY IMPLEMENTATION FAQ FAQ


### CLICK HERE TO READ OUR LATEST ARTICLE:

WHY IMAGING IS SO IMPORTANT

### **DOWNLOAD IMAGING RECOMMENDATIONS**



### Adult/English Version



**Pregnancy Version** 



### **Adult/Spanish Version**

# <section-header><section-header><text><list-item><list-item><list-item><list-item><list-item><list-item><list-item><list-item><list-item><list-item><list-item><list-item><list-item><list-item><list-item><list-item><list-item><list-item><list-item><list-item><list-item><list-item><list-item><list-item><list-item><list-item><list-item>

**Imaging Citations** 

### TOOLS TO HELP ADVOCATE FOR MEDICAL ATTENTION/IMAGING

STRANGULATION ASSESSMENT CARD				Visible Signs	Strangulation Observing Changes	
SIGNS	SYMPTOMS	CHECKLIST	TRANSPORT		of days after the assault is very helpful in establishing a journal of physical evidence.	
Red eyes or spots (Petechiae) Nack swelling Nausea or vomiting Unsteedy Unsteedy Unsteed Defecated Defecated Possible loss of consciousness Plosis – droopy eyeld Droopy face Seizure Tongue injury	Neck pan     Jar pan     Jar pan     Scalp pain (from     hat pulling)     Scale pain (from     hat pulling)     Scare Broat     Difficulty breathing     Difficulty breathing     Difficulty breathing     Maning lights)     Headedness     Headedness     Headedness or     numbress to arms     or long	Scene & Safety Take in the scene. Male survey ou and the victime are safe.           Torum: The victim is transmitted. Be kind. Ask, what do you remember? See? Fee? Hear? Think?           R. Ressure & Resources. Reasure the log is validate and provide resources.           A Assess. Assess the victim for signs and symptome of tainguistion and TB.           Notes. Document your observations. Put victim stameters in quotes.           G Bive. (Over the victim an advatal shout delayed consequences.           Loss of Consciousness. Victims may	If the victim is Pregnant or has life-threating injuries which include: • Difficulty variating • Difficulty variating • Difficulty variating • Difficulty variating • Difficulty variation of the original of the original • Difficulty variation of the original of the original bill variation of the original of the original of the original bill variation of the original original of the original bill variation of the original original original original the victim vary develocity diversed the original control diseased or even diversed diversed the original control diseased or even diversed diversed the original control diseased bill original original original control diseased bill original original original bill original original original original original original control diseased bill original original original original bill original original original original original original original bill original orig	the second	<text><section-header><text><text><text></text></text></text></section-header></text>	
Lip injury Mental status changes Voice changes	<ul> <li>Voice changes</li> </ul>	<ul> <li>not remember. Lapse of memory? Change in location? Urination? Defecation?</li> <li>Encourage. Encourage medical attention or transport if life-threatening injuries exist.</li> </ul>	Annue, A Health-Based Perspective. Oxford University Press, Inc. This project is supported at or in part by Carst No. 2014-37AAX4X08 avoided by the Chick on Visitorice Agent Women, U.S. Deput works of the Chick on Visitorice Agent Women, U.S. Deput have offician erise of a strain of the an Annual Annual Annual Annual Industry of the annual of a strain of the an Annual Women the Strain and Annual Annual Annual Annual Annual Annual Annual Have of the annual of the Annual Annual Annual Annual Annual Annual Annual Market Strain and Annual of the Annual Ann		denoised sports ray has be product in the results physically of charactary restanded before the assess 11 W. Broadway, Sos 1770 Son (89) of 52/31 Alliance for HOPE com	Facts Victims Strangulation (Chokin <b>Need to Kno</b>

Strangulation Assessment Card (English & Spanish) Victim Brochure (English & Spanish) 4-Minute Imaging Video with Dr. Smock 2-Minute PSA Video from the Institute NY Medical Alert on Imaging San Diego Medical Alert on Imaging Letter to the Editor - Response to the KY Article on CTAs Dear Doctor Letter

### CLICK HERE TO JOIN OUR LIST OF

## ADOPTING MEDICAL PROVIDERS

### JOIN US ON FACEBOOK LIVE



This project is supported all or in part by Grant No. 2016-TA-AX-K067 awarded by the Office on Violence Against Women, U.S. Department of Justice. The opinions, findings, conclusions, and recommendations expressed in this publication/program/exhibition are those of the author(s) and do not necessarily reflect the views of the Department of Justice, Office on Violence Against Women.

**The Training Institute on Strangulation Prevention** Alliance for HOPE International Toll Free: (888) 511-3522 Local: (619) 236-9551 www.allianceforhope.com www.strangulationtraininginstitute.com